### **Elements: Size and Space**


### Size and Space:

**Size** is simply the relationship of the area occupied by one shape to that of another.

**Space** is a three-dimensional volume that can be empty or filled with objects.

Various techniques can be used to show such visual depth or space such as in the picture right:

Henri painted this snow scene in New York City with careful attention to the feeling of space. He uses several basic techniques to show space: perspective, values, overlapping, and size of shapes.



# White Space (or Negative Space)

White space is the part of the design that "isn't" there. It is the space *between* visual elements.

If you are spending thousands of dollars, why don't you fill up the entire space? **Answer:** to make your message stand out!

## Why is important?

- White or negative space help frame and contain the design.
- o It avoids visual clutter, looks "clean"
- $\circ\hspace{0.4cm}$  It can also help to focus the viewer on something specific.
- Helps keep <u>flow</u> going.


**Note:** You want more negative (or white) space than positive space.



#### Two sides of White Space:

Emphasis by putting very little in the design, **or**, the use of black and white to show two perspectives.






What do you see? The vase, or, the two faces?

# How do you convince a client that White Space is important?

Remember that guy with the white and red stripes? Finding him was often difficult because the illustrator drew tons of other little characters with features similar.

Try to explain your client that his logo might become lost if there is too much in the design. Trust me no client wants his logo to go unnoticed.



## **Assignments**:

- 1. Define/Explain:
  - a. Size
  - b. Shape
  - c. White Space/Negative Space
- 2. Use this site and describe the 7 reasons why White Space is important in Graphic Design.

http://www.hm-marketing.com/Blog/September-2012/7-reasons-white-space-is-wonderful

- 3. Use the internet to find 3 good examples of graphic designs that made good use of white space.
- 4. Het a vanishing point assignment sheet from your teacher and create a design that uses a vanishing point to show size and perspective.